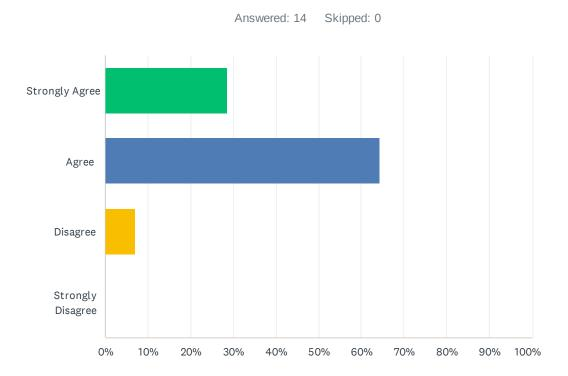
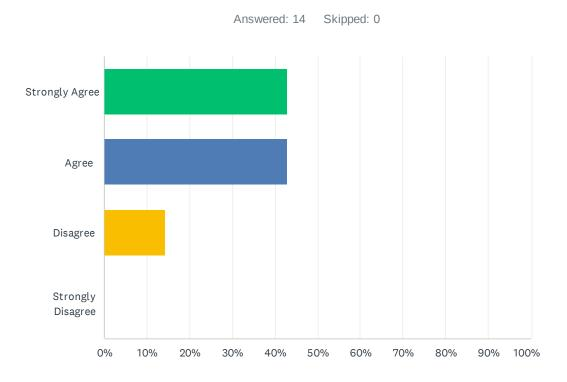
Q1 The school facility is safe and secure.



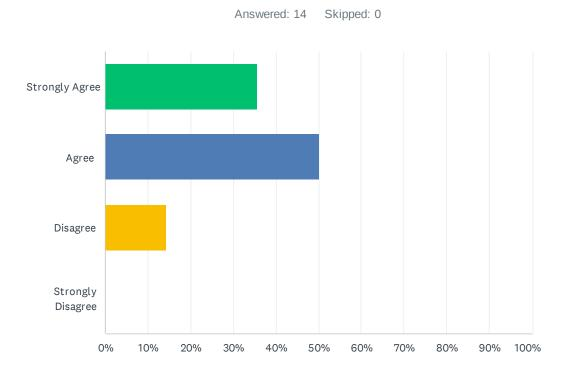
ANSWER CHOICES	RESPONSES	
Strongly Agree	28.57%	4
Agree	64.29%	9
Disagree	7.14%	1
Strongly Disagree	0.00%	0
TOTAL		14

Q2 The school facility is clean and well maintained.



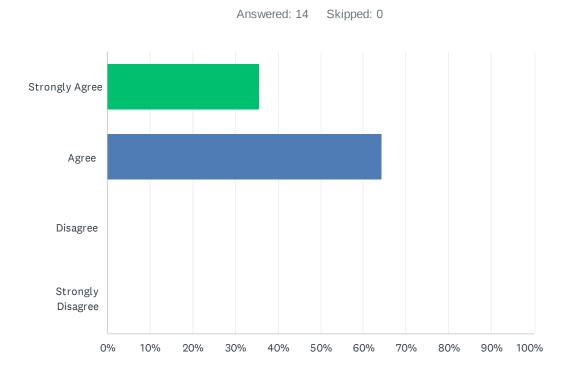
ANSWER CHOICES	RESPONSES	
Strongly Agree	42.86%	6
Agree	42.86%	6
Disagree	14.29%	2
Strongly Disagree	0.00%	0
TOTAL		14

Q3 The work environment is professional and inclusive.



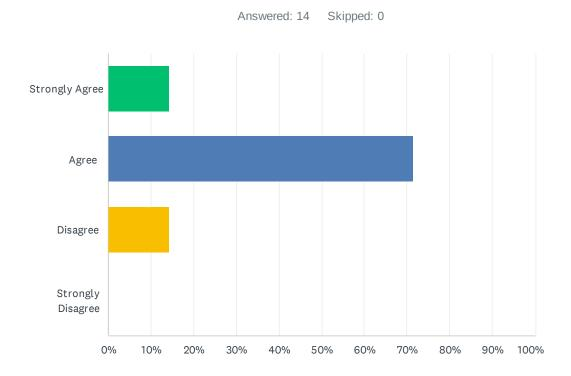
ANSWER CHOICES	RESPONSES	
Strongly Agree	35.71%	5
Agree	50.00%	7
Disagree	14.29%	2
Strongly Disagree	0.00%	0
TOTAL		14

Q4 There is a sense of community amongst the school's staff.



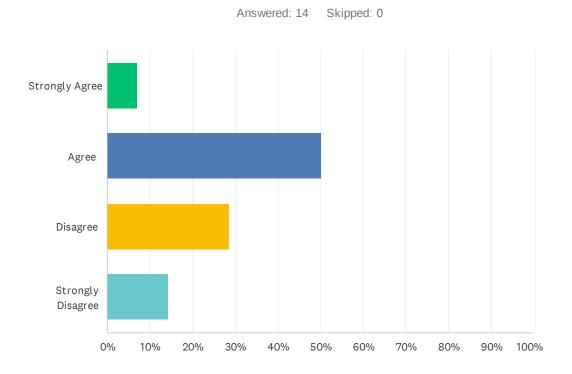
ANSWER CHOICES	RESPONSES	
Strongly Agree	35.71%	5
Agree	64.29%	9
Disagree	0.00%	0
Strongly Disagree	0.00%	0
TOTAL		14

Q5 Staff are treated with respect by the Administrative team.



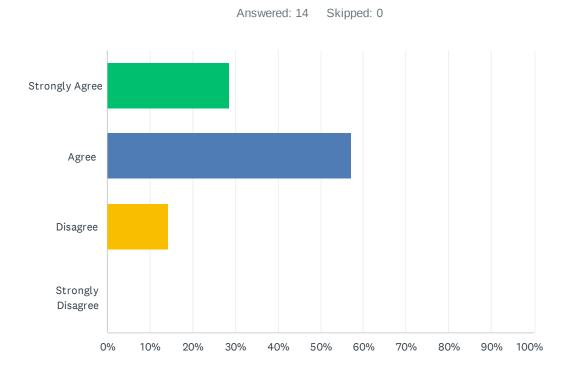
ANSWER CHOICES	RESPONSES	
Strongly Agree	14.29%	2
Agree	71.43%	10
Disagree	14.29%	2
Strongly Disagree	0.00%	0
TOTAL		14

Q6 Professional development opportunities are adequate.



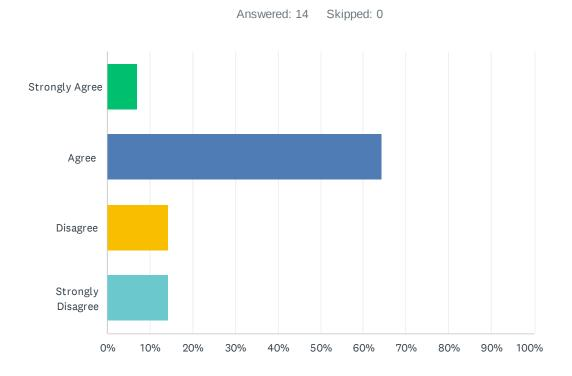
ANSWER CHOICES	RESPONSES	
Strongly Agree	7.14%	1
Agree	50.00%	7
Disagree	28.57%	4
Strongly Disagree	14.29%	2
TOTAL	1	L4

Q7 The Administrative team is open to my ideas, thoughts, and concerns.



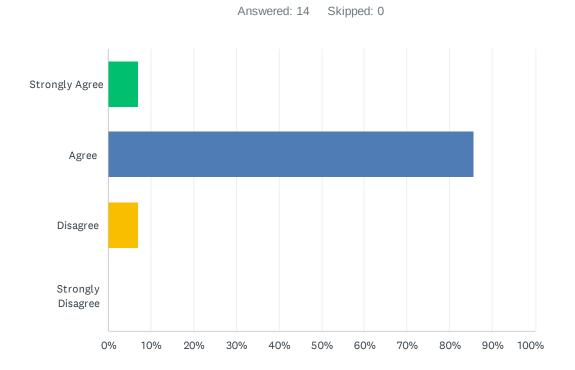
ANSWER CHOICES	RESPONSES	
Strongly Agree	28.57%	4
Agree	57.14%	8
Disagree	14.29%	2
Strongly Disagree	0.00%	0
TOTAL		14

Q8 I am able to maintain a reasonable work/life balance.



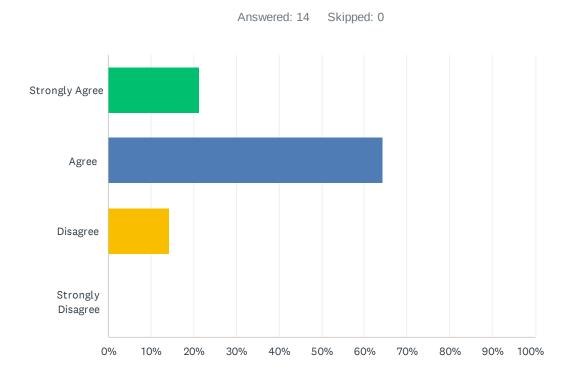
ANSWER CHOICES	RESPONSES	
Strongly Agree	7.14%	1
Agree	64.29%	9
Disagree	14.29%	2
Strongly Disagree	14.29%	2
TOTAL		14

Q9 The school's mission is supported by the policies and practices adopted by the Administrative team.



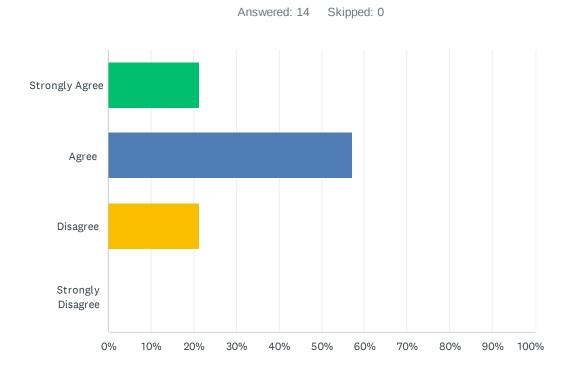
ANSWER CHOICES	RESPONSES	
Strongly Agree	7.14%	1
Agree	85.71%	12
Disagree	7.14%	1
Strongly Disagree	0.00%	0
TOTAL		14

Q10 Staff members are held accountable for maintaining high academic standards.



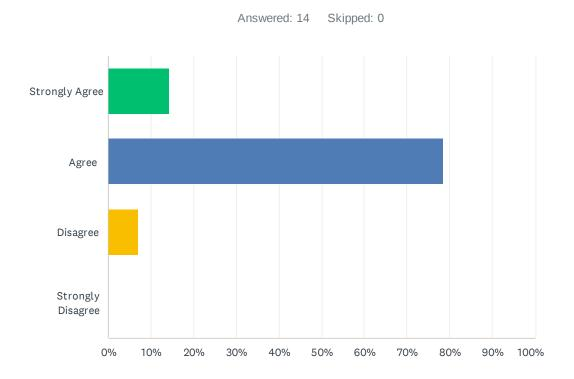
ANSWER CHOICES	RESPONSES	
Strongly Agree	21.43%	3
Agree	64.29%	9
Disagree	14.29%	2
Strongly Disagree	0.00%	0
TOTAL		14

Q11 Staff members are evaluated regularly on criteria designed to improve teaching and learning.



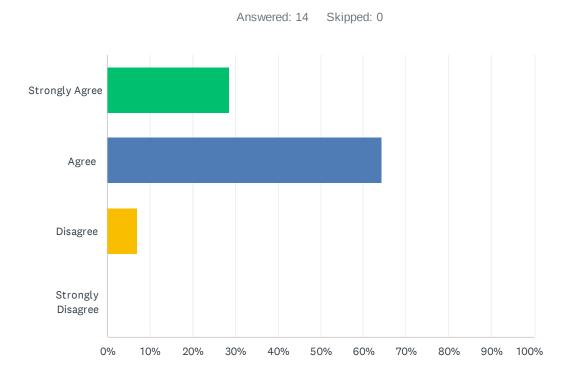
ANSWER CHOICES	RESPONSES	
Strongly Agree	21.43%	3
Agree	57.14%	8
Disagree	21.43%	3
Strongly Disagree	0.00%	0
TOTAL		14

Q12 Personalized instructional strategies and interventions are provided to students who need them.



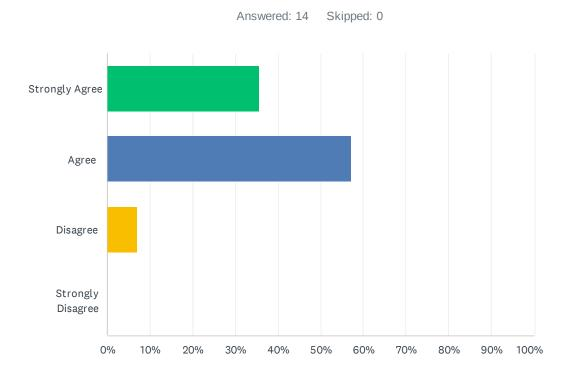
ANSWER CHOICES	RESPONSES	
Strongly Agree	14.29%	2
Agree	78.57%	11
Disagree	7.14%	1
Strongly Disagree	0.00%	0
TOTAL		14

Q13 Student assessment data is effectively used to track student growth and to identify those who are falling behind.



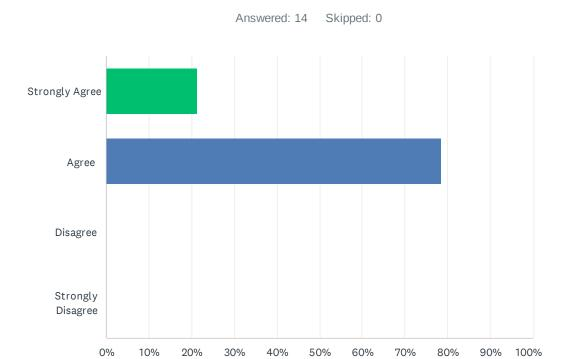
ANSWER CHOICES	RESPONSES	
Strongly Agree	28.57%	4
Agree	64.29%	9
Disagree	7.14%	1
Strongly Disagree	0.00%	0
TOTAL		14

Q14 Technology is used effectively to enrich student learning.



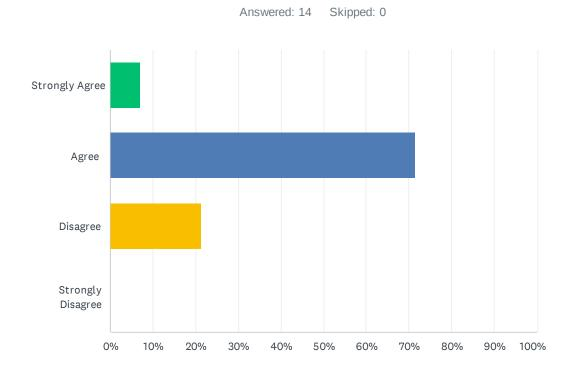
ANSWER CHOICES	RESPONSES	
Strongly Agree	35.71%	5
Agree	57.14%	8
Disagree	7.14%	1
Strongly Disagree	0.00%	0
TOTAL		14

Q15 Teachers provide students with specific and timely feedback about their learning.



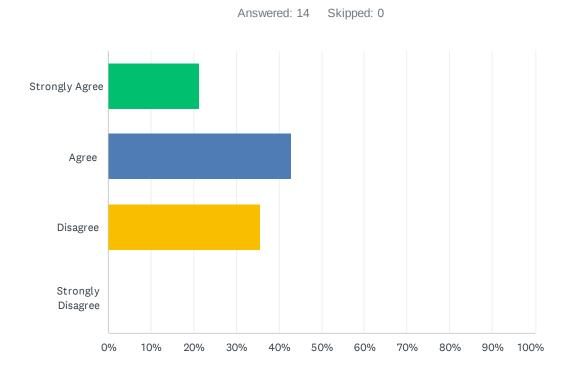
ANSWER CHOICES	RESPONSES	
Strongly Agree	21.43%	3
Agree	78.57%	11
Disagree	0.00%	0
Strongly Disagree	0.00%	0
TOTAL		14

Q16 Assessment and grading policies are consistent across grade levels and are based on clearly defined criteria.



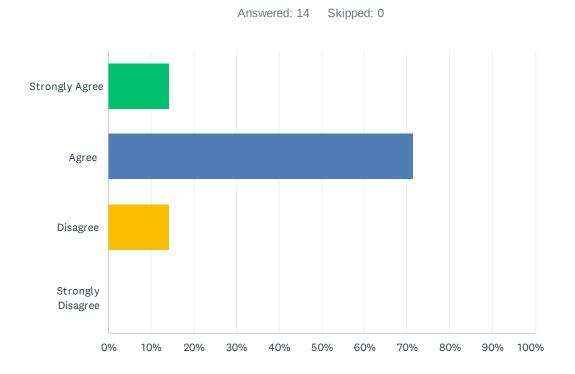
ANSWER CHOICES	RESPONSES	
Strongly Agree	7.14%	1
Agree	71.43%	10
Disagree	21.43%	3
Strongly Disagree	0.00%	0
TOTAL		14

Q17 Teachers participate in collaborative learning communities that meet both informally and formally across grade levels.



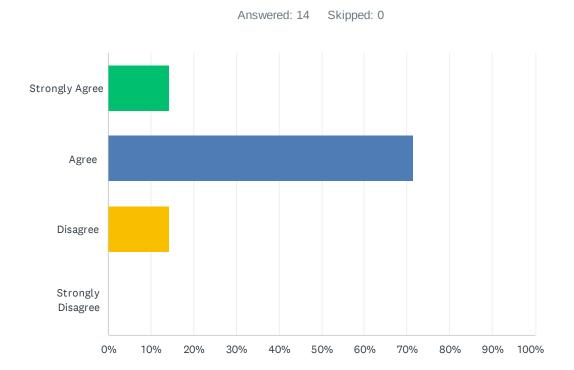
ANSWER CHOICES	RESPONSES	
Strongly Agree	21.43%	3
Agree	42.86%	6
Disagree	35.71%	5
Strongly Disagree	0.00%	0
TOTAL		14

Q18 A process is in place to support new staff members in their professional practice.



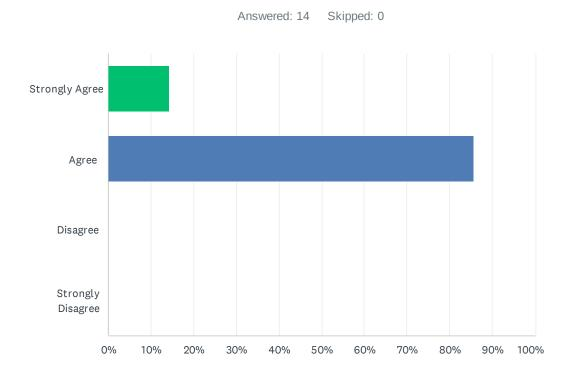
ANSWER CHOICES	RESPONSES	
Strongly Agree	14.29%	2
Agree	71.43%	10
Disagree	14.29%	2
Strongly Disagree	0.00%	0
TOTAL		14

Q19 School leaders and staff regularly engage families in their child's learning progress.



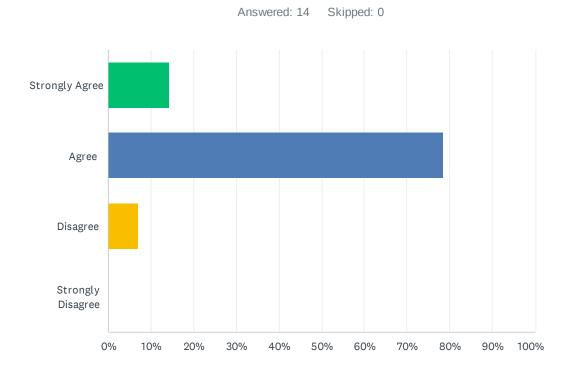
ANSWER CHOICES	RESPONSES	
Strongly Agree	14.29%	2
Agree	71.43%	10
Disagree	14.29%	2
Strongly Disagree	0.00%	0
TOTAL		14

Q20 School leaders help monitor data related to student achievement.



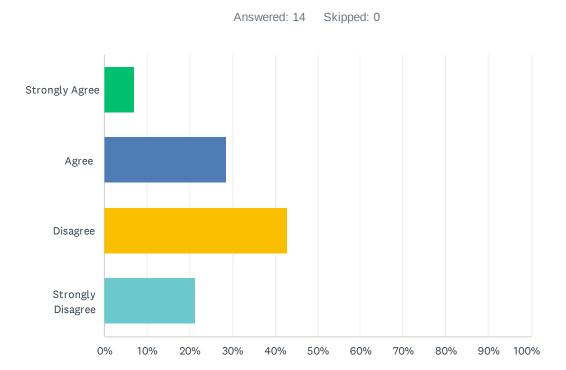
ANSWER CHOICES	RESPONSES	
Strongly Agree	14.29%	2
Agree	85.71%	12
Disagree	0.00%	0
Strongly Disagree	0.00%	0
TOTAL		14

Q21 The school's behavior management approach limits classroom disruption effectively.



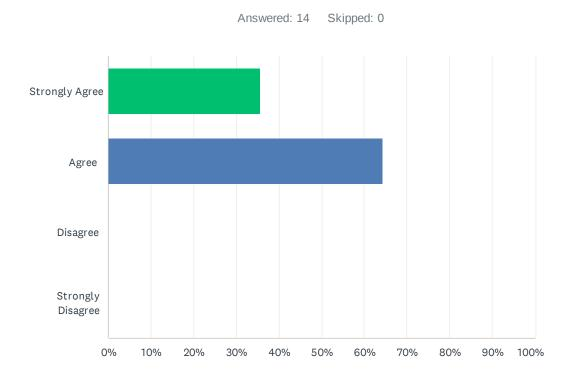
ANSWER CHOICES	RESPONSES	
Strongly Agree	14.29%	2
Agree	78.57%	11
Disagree	7.14%	1
Strongly Disagree	0.00%	0
TOTAL		14

Q22 The student environment is too structured.



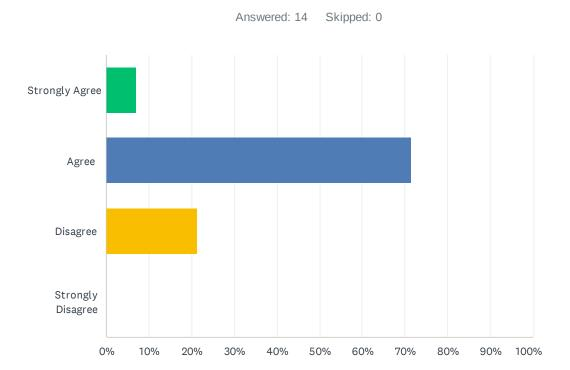
ANSWER CHOICES	RESPONSES	
Strongly Agree	7.14%	1
Agree	28.57%	4
Disagree	42.86%	6
Strongly Disagree	21.43%	3
TOTAL		14

Q23 The Administrative team supports teachers with behavior and parent issues.



ANSWER CHOICES	RESPONSES	
Strongly Agree	35.71%	5
Agree	64.29%	9
Disagree	0.00%	0
Strongly Disagree	0.00%	0
TOTAL		14

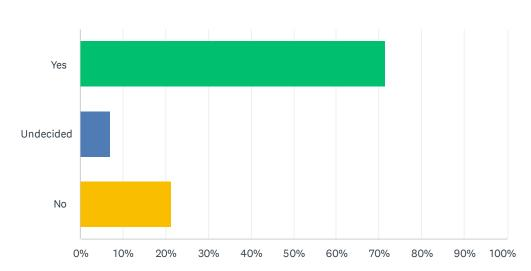
Q24 The salary and benefits are commensurate with the demands of the job.



ANSWER CHOICES	RESPONSES	
Strongly Agree	7.14%	1
Agree	71.43%	10
Disagree	21.43%	3
Strongly Disagree	0.00%	0
TOTAL		14

Q25 I plan to return to PASS next year.





ANSWER CHOICES	RESPONSES	
Yes	71.43%	10
Undecided	7.14%	1
No	21.43%	3
TOTAL		14